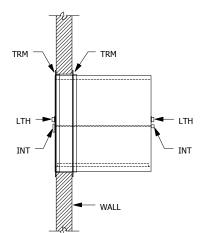
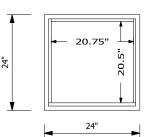
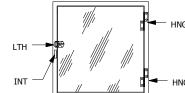
ELEVATION "B"

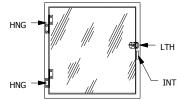


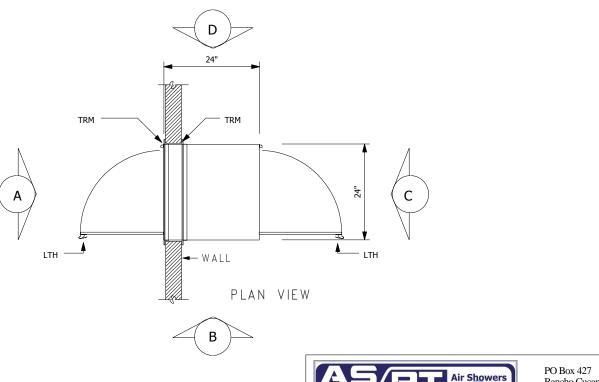
ELEVATION "A"

DOOR NOT SHOWN TRIM NOT SHOWN









LEGEND

DR1=CLEAR ACRYLIC DOOR DR2=CLEAR ACRYLIC DOOR GSK=PEMKO S88W GASKET SEAL HNG=304 STAINLESS STEEL LIFT OFF DOOR HINGE INT=POLISHED ALUMINUM INTERLOCK LEVER LTH=CHROME PLATED SPRING LOADED DOOR CATCH TRM=1" x 1" CLEAN ANDOZED ALUMINUM ANGLE

NOTES:

1. PASS THRU IS CONSTRUCTED OF A WOOD CORE WITH A WHITE PLASTIC LAMINATE FINISH 2. TRIM ANGLE IS SHIPPED LOOSE TO ALLOW FLEXIBILITY OF INSTALLATION 3. THE PASS THRU HAS MECHANICAL INTERLOCKS

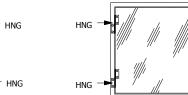
5. WALL CUT OUT IS 5/8" LARGER THAN THE OUTSIDE DIMENSIONS OF THE PASS THRU

6. THE I.D. DIMENSION SHOWN ON THE DRAWING REFLECTS THE CLEAR DOOR OPENING

DOOR SHOWN

TRIM NOT SHOWN

ELEVATION "A"



PO Box 427 Rancho Cucamonga, CA 91729-0427 Voice: (800) 913-0054 Fax: (909) 483-1801

Drw# SPW242424	Title:	WOOD/PLASTIC PASS	THRU
Sheet:	Project:		Date:

Pass Thrus

Designer and Manufacturer

ELEVATION "C" DOOR SHOWN

TRIM NOT SHOWN